National Aeronautics and Space Administration





NRC Framework High School Alignment Document



Dino Doom

High School NRC Framework for Science Education Alignment Document



WHAT STUDENTS DO: Explore the extinction event at the KPg boundary.

Students will explore sites around the world searching for clues to the mass extinction event that occurred 66 mya. They will collect evidence from each site to tell a piece of the KPg story. Finally, students will combine all of the evidence to explain how natural events impact life on Earth.

NRC FRAMEWORK/NGSS CORE & COMPONENT QUESTIONS

HOW AND WHY DO ORGANISMS INTERACT WITH THEIR ENVIRONMENT AND WHAT ARE THE EFFECTS OF THESE INTERACTIONS?

NRC Core Question: LS2: Ecosystems: Interactions, Energy, and Dynamics

How do organisms interact with the living and nonliving environments to obtain matter and energy?

NRC LS2.A: Interdependent Relationships in Ecosystems

What happens to ecosystems when the environment changes?

NRCC LS2.C: Ecosystem Dynamics, Functioning, and Resilience

This material is based upon work supported by NASA under cooperative agreement No. NNX16AD79A. Any opinions, findings, and conclusions or recommendations expressed in this material are those of the author(s) and do not necessarily reflect the views of the National Aeronautics and Space Administration. This lesson was prepared by Arizona State University's Education Through eXploration (ETX) Center. Lesson formatting was adopted and adapted from Arizona State University's Mars Education Program. The lesson and its' associated materials may be photocopied and distributed freely for non-commercial purposes. Copyright 2016-2021.

INSTRUCTIONAL OBJECTIVES (IO)

Students will be able to

IO1: Construct an explanation, using empirical and observational data from the rock record, for the impact of a natural event on the carrying capacities of an ecosystem and the natural selection that results from limited resources.



HOW CAN THERE BE SO MANY SIMILARITIES AMONG ORGANISMS YET SO MANY DIFFERENT KINDS OF PLANTS, ANIMALS, AND MICROORGANISMS?

NRC Core Question: LS4: Biological Evolution: Unity and Diversity

How does the environment influence populations of organisms over multiple generations?

NRC LS4.C: Adaptation

HOW AND WHY IS EARTH CONSTANTLY CHANGING?

NRC Core Question: ESS2: Earth Systems

How do Earth's major systems interact?

NRC ESS2.A: Earth Materials and Systems



1.0 About This Activity

How Students Learn: Science in the Classroom (Donovan & Bransford, 2005) advocates the use of a research-based instructional model for improving students' grasp of central science concepts. Based on conceptual-change theory in science education, the 5E Instructional Model (BSCS, 2006) includes five steps for teaching and learning: Engage, Explore, Explain, Elaborate, and Evaluate. The Engage stage is used like a traditional warm-up to pique student curiosity, interest, and other motivation-related behaviors and to assess students' prior knowledge. The Explore step allows students to deepen their understanding and challenges existing preconceptions and misconceptions, offering alternative explanations that help them form new schemata. In Explain, students communicate what they have learned, illustrating initial conceptual change. The Elaborate phase gives students the opportunity to apply their newfound knowledge to novel situations and supports the reinforcement of new schemata or its transfer. Finally, the Evaluate stage serves as a time for students' own formative assessment, as well as for educators' diagnosis of areas of confusion and differentiation of further instruction. The 5E stages can be cyclical and iterative.



2.0 Instructional Objectives, Learning Outcomes, Standards, & Rubrics

Instructional objectives and learning outcomes are aligned with

- National Research Council's, A Framework for K-12 Science Education: Practices, Crosscutting Concepts, and Core Ideas
- National Governors Association Center for Best Practices (NGA Center) and Council of Chief State School Officers (CCSSO)'s, *Common Core State Standards for English Language Arts & Literacy in History/Social Studies, Science, and Technical Subjects*

The following chart provides details on alignment among the core and component NRC questions, instructional objectives, learning outcomes, and educational standards.

- Your instructional objectives (IO) for this lesson align with the NRC Framework.
- You will know that you have achieved these instructional objectives if students demonstrate the related **learning outcomes (LO)**, also aligned with the NRC Framework.
- You will know the level to which your students have achieved the learning outcomes by using the suggested **rubrics**.

Important Note: This lesson is color-coded to help teachers identify each of the three dimensions of the NRC Framework. The following identifying colors are used: Practices are blue, Cross-Cutting Concepts are green, and Disciplinary Core Ideas are orange.

This color-coding is consistent with the NRC Framework for K-12 Science Education.

Quick View of Standards Alignment:

This alignment document provides full details of the way in which instructional objectives, learning outcomes, 5E activity procedures, and rubric assessments were derived through, and align with the NRC Framework for K-12 Education. For convenience, a quick view follows:



HOW AND WHY DO ORGANISMS INTERACT WITH THEIR ENVIRONMENT AND WHAT ARE THE EFFECTS OF THESE INTERACTIONS?

NRC Core Question: LS2: Ecosystems: Interactions, Energy, and Dynamics

How do organisms interact with the living and nonliving environments to obtain matter and energy?

NRC LS2.A: Interdependent Relationships in Ecosystems

What happens to ecosystems when the environment changes?

NRC LS2.C: Ecosystem Dynamics, Functioning, and Resilience

HOW CAN THERE BE SO MANY SIMILARITIES AMONG ORGANISMS YET SO MANY DIFFERENT KINDS OF PLANTS, ANIMALS, AND MICROORGANISMS?

NRC Core Question: LS4: Biological Evolution: Unity and Diversity

How does the environment influence populations of organisms over multiple generations?

NRC LS4.C: Adaptation

HOW AND WHY IS EARTH CONSTANTLY CHANGING?

NRC Core Question: ESS2: Earth Systems

How do Earth's major systems interact?

NRC ESS2.A: Earth Materials and Systems



Instructional Objective Students will be able to	Learning Outcomes Students will demonstrate the measurable abilities	Standards Students will address
IO1: Construct an explanation, using empirical and observational data from the rock record, for the impact of a natural event on the carrying capacities of an ecosystem and the natural selection that results from limited resources.	 LO1a: Investigate the patterns in fossil data over time that aid in the discovery of significant events in Earth's history. LO1b: Investigate the global patterns in chemical composition data over time that aid in the discovery of significant events in Earth's history. LO1c: Determine the size of the impact crater, using the global patterns of iridium in the rock record, to search for the location of the impact potentially responsible for changes to the environment. LO1d: Investigate the global patterns of living organisms, before and after the KPg boundary, to identify the significant changes to life on Earth. 	 PRACTICES: Planning and Carrying Out Investigations Analyzing and Interpreting Data Using Mathematics and Computational Thinking Constructing Explanations and Designing Solutions Obtaining, Evaluating, and Communicating information DISCIPLINARY CORE IDEAS: LS2.A: Interdependent Relationships in Ecosystems LS2.C: Ecosystem Dynamics, Functioning, and Resilience LS4.C: Adaptation ESS2.A: Earth Materials and Systems CROSSCUTTING CONCEPTS: Patterns Cause and Effect: Mechanism and Prediction



4.0 Evaluation/Assessment

Use the *(N) Dino Doom Alignment Rubric* as a formative and summative assessment, allowing students to improve their work and learn from mistakes during class. The rubric evaluates the activities using the Next Generation Science Standards (NGSS).

5.0 References

- Bybee, R., Taylor, J., Gardner, A., Van Scotter, P., Carson Powell, J., Westbrook, A., Landes, N. (2006) *The BSCS 5E instructional model: origins, effectiveness, and applications.* Colorado Springs: BSCS.
- Donovan, S. & Bransford, J. D. (2005). *How Students Learn: History, Mathematics, and Science in the Classroom.* Washington, DC: The National Academies Press.
- Miller, Linn, & Gronlund. (2009). *Measurement and assessment in teaching*. Upper Saddle River, NJ: Pearson.
- National Academies Press. (1996, January 1). *National science education standards*. Retrieved February 7, 2011 from <u>http://www.nap.edu/catalog.php?record_id=4962</u>
- National Governors Association Center for Best Practices & Council of Chief State School Officers. (2010). *Common Core State Standards*. Washington, DC: Authors.
- National Research Council. (2012). A framework for K-12 science education: Practices, crosscutting concepts, and core ideas. Committee on a Conceptual Framework for New K-12 Science Education Standards. Board on Science Education, Division of Behavioral and Social Sciences and Education. Washington, DC: The National Academies Press.

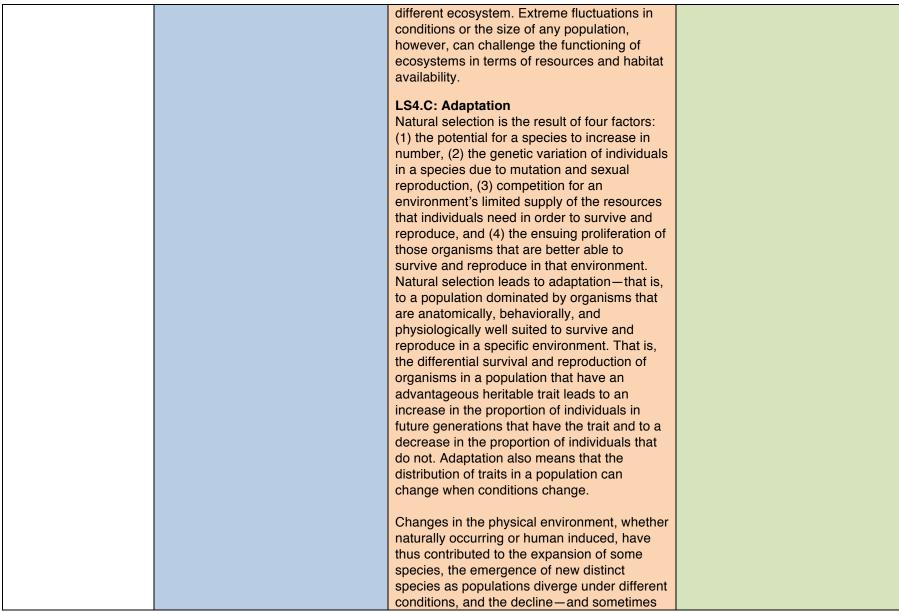
(M) Teacher Resource. Dino Doom NRC Alignment (1 of 3)

You will know the level to which your students have achieved the **Learning Outcomes**, and thus the **Instructional Objective(s)**, by using the suggested **Rubrics** below.

NRC Framework for K-12 Science Education					
Instructional Objective	Science and Engineering Practices Benchmark by Grade 12	Disciplinary Core Idea Grade Band Endpoints	Crosscutting Concepts		
IO1: Construct an explanation, using empirical and observational data from the rock record, for the impact of a natural event on the carrying capacities of an ecosystem and the natural selection that results from limited resources.	Constructing Explanation and Designing Solutions Construct their own explanations of phenomena using their knowledge of accepted scientific theory and linking it to models and evidence. Offer causal explanations appropriate to their level of scientific knowledge.	 LS2.A: Interdependent Relationships in Ecosystems Ecosystems have carrying capacities, which are limits to the numbers of organisms and populations they can support. These limits result from such factors as the availability of living and nonliving resources and from such challenges such as predation, competition, and disease. Organisms would have the capacity to produce populations of great size were it not for the fact that environments and resources are finite. This fundamental tension affects the abundance (number of individuals) of species in any given ecosystem. LS2.C: Ecosystem Dynamics, Functioning, and Resilience A complex set of interactions within an ecosystem can keep its numbers and types of organisms relatively constant over long periods of time under stable conditions. If a modest biological or physical disturbance to an ecosystem occurs, it may return to its more or less original status (i.e., the ecosystem is resilient), as opposed to becoming a very 	Patterns Recognize, classify, and record patterns in the phenomena they observe. (<i>Reconnect to K-5 Crosscutting Concepts</i>) Cause and Effect: Mechanism and Prediction: Argumentation starting from students' own explanations of cause and effect can help them appreciate standard scientific theories that explain the causal mechanisms in the systems under study.		

With support from the NASA Science Mission Directorate, this lesson was prepared by Arizona State University's Education Through eXploration (ETX) Center. Lesson formatting was adopted and adapted from Arizona State University's Mars Education Program. The lesson and its' associated materials may be photocopied and distributed freely for non-commercial purposes. Copyright 2016-2017.







	the extinction—of some species. Species become extinct because they can no longer survive and reproduce in their altered environment. If members cannot adjust to change that is too fast or too drastic, the opportunity for the species' evolution is lost. ESS2.A: Earth Materials and Systems The geological record shows that changes to global and regional climate can be caused by interactions among changes in the sun's energy output or Earth's orbit, tectonic events, ocean circulation, volcanic activity, glaciers, vegetation, and human activities. These changes can occur on a variety of time scales from sudden (e.g., volcanic ash clouds) to intermediate (ice ages) to very long-term tectonic cycles.	
--	--	--

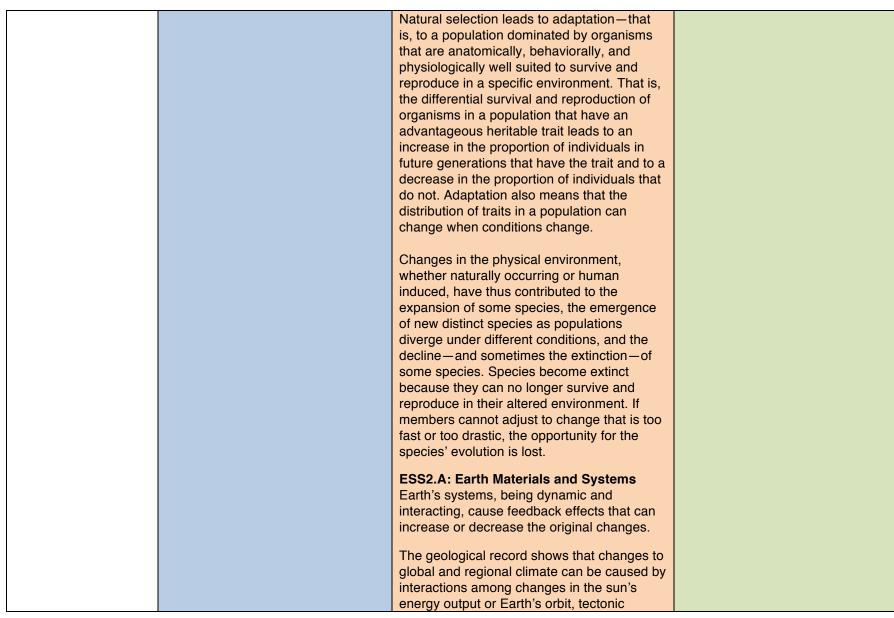
DINO DOOM

(M) Teacher Resource. Dino Doom NRC Alignment (2 of 3)

NRC Framework for K-12 Science Education					
Learning Outcomes	Science and Engineering Practices Benchmark by Grade 12	Disciplinary Core Idea Grade Band Endpoints	Crosscutting Concepts		
LO1a: Investigate the patterns in fossil data over time that aid in the discovery of significant events in Earth's history.	 Planning and Carrying Out Investigations Engage in investigations that range from those structured by the teacher—in order to expose an issue or question that they would be unlikely to explore on their own to those that emerge from students' own questions to those that emerge from students' own questions. (Reconnect to 6-8 Practices) Analyzing and Interpreting Data Recognize patterns in data that suggest relationships worth investigating further. Distinguish between causal and correlational relationships. 	 LS2.C: Ecosystem Dynamics, Functioning, and Resilience A complex set of interactions within an ecosystem can keep its numbers and types of organisms relatively constant over long periods of time under stable conditions. If a modest biological or physical disturbance to an ecosystem occurs, it may return to its more or less original status (i.e., the ecosystem is resilient), as opposed to becoming a very different ecosystem. Extreme fluctuations in conditions or the size of any population, however, can challenge the functioning of ecosystems in terms of resources and habitat availability. LS4.C: Adaptation Natural selection is the result of four factors: (1) the potential for a species to increase in number, (2) the genetic variation of individuals in a species due to mutation and sexual reproduction, (3) competition for an environment's limited supply of the resources that individuals need in order to survive and reproduce, and (4) the ensuing proliferation of those organisms that are better able to survive and reproduce in that environment. 	Patterns Recognize, classify, and record patterns in the phenomena they observe. (<i>Reconnect to K-5 Crosscutting Concepts</i>) Cause and Effect: Mechanism and Prediction: Argumentation starting from students' own explanations of cause and effect can help them appreciate standard scientific theories that explain the causal mechanisms in the systems under study.		









		events, ocean circulation, volcanic activity, glaciers, vegetation, and human activities. These changes can occur on a variety of time scales from sudden (e.g., volcanic ash clouds) to intermediate (ice ages) to very long-term tectonic cycles.	
LO1b: Investigate the global patterns in chemical composition data over time that aid in the discovery of significant events in Earth's history.	 Planning and Carrying Out Investigations Engage in investigations that range from those structured by the teacher—in order to expose an issue or question that they would be unlikely to explore on their own to those that emerge from students' own questions to those that emerge from students' own questions. (<i>Reconnect to 6-8 Practices</i>) Analyzing and Interpreting Data Recognize patterns in data that suggest relationships worth investigating further. Distinguish between causal and correlational relationships. 	LS2.C: Ecosystem Dynamics, Functioning, and Resilience A complex set of interactions within an ecosystem can keep its numbers and types of organisms relatively constant over long periods of time under stable conditions. If a modest biological or physical disturbance to an ecosystem occurs, it may return to its more or less original status (i.e., the ecosystem is resilient), as opposed to becoming a very different ecosystem. Extreme fluctuations in conditions or the size of any population, however, can challenge the functioning of ecosystems in terms of resources and habitat availability. LS4.C: Adaptation Changes in the physical environment, whether naturally occurring or human induced, have thus contributed to the expansion of some species, the emergence of new distinct species as populations diverge under different conditions, and the decline — and sometimes the extinction — of some species. Species become extinct because they can no longer survive and reproduce in their altered environment. If members cannot adjust to change that is too fast or too drastic, the opportunity for the species' evolution is lost.	Patterns Recognize, classify, and record patterns in the phenomena they observe. (<i>Reconnect to K-5 Crosscutting Concepts</i>) Cause and Effect: Mechanism and Prediction: Argumentation starting from students' own explanations of cause and effect can help them appreciate standard scientific theories that explain the causal mechanisms in the systems under study.

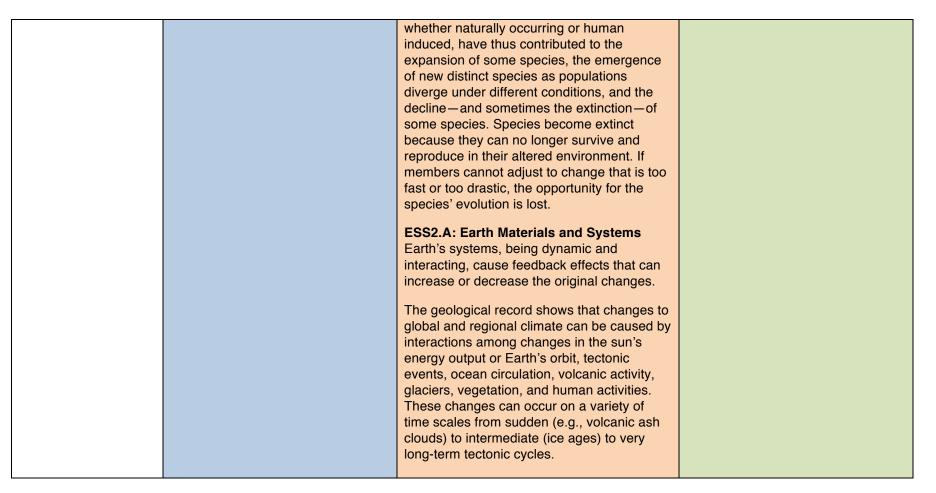


		ESS2.A: Earth Materials and Systems The geological record shows that changes to global and regional climate can be caused by interactions among changes in the sun's energy output or Earth's orbit, tectonic events, ocean circulation, volcanic activity, glaciers, vegetation, and human activities. These changes can occur on a variety of time scales from sudden (e.g., volcanic ash clouds) to intermediate (ice ages) to very long-term tectonic cycles.	
LO1c: Determine the size of the impact crater, using the global patterns of iridium in the rock record, to search for the location of the impact potentially responsible for changes to the environment.	Using Mathematics and Computational Thinking Express relationships and quantities in appropriate mathematical or algorithmic forms for scientific modeling and investigations. Use grade-level-appropriate understanding of mathematics and statistics in analyzing data. Analyzing and Interpreting Data Recognize patterns in data that suggest relationships worth investigating further. Distinguish between causal and correlational relationships.	ESS2.A: Earth Materials and Systems The geological record shows that changes to global and regional climate can be caused by interactions among changes in the sun's energy output or Earth's orbit, tectonic events, ocean circulation, volcanic activity, glaciers, vegetation, and human activities. These changes can occur on a variety of time scales from sudden (e.g., volcanic ash clouds) to intermediate (ice ages) to very long-term tectonic cycles.	Patterns Recognize, classify, and record patterns in the phenomena they observe. (<i>Reconnect to K-5 Crosscutting Concepts</i>) Cause and Effect: Mechanism and Prediction: Argumentation starting from students' own explanations of cause and effect can help them appreciate standard scientific theories that explain the causal mechanisms in the systems under study.
LO1d: Investigate the global patterns of living organisms, before and after	Planning and Carrying Out Investigations Engage in investigations that range from those structured by the teacher—in order to expose an issue	LS2.C: Ecosystem Dynamics, Functioning, and Resilience A complex set of interactions within an ecosystem can keep its numbers and types of organisms relatively constant over long	Patterns Recognize, classify, and record patterns in the phenomena they observe. (<i>Reconnect to K-5 Crosscutting Concepts</i>)



the KPg	or question that they would be	periods of time under stable conditions. If a	
boundary, to	unlikely to explore on their own to	modest biological or physical disturbance to	Cause and Effect: Mechanism and
identify the	those that emerge from students'	an ecosystem occurs, it may return to its	Prediction:
significant	own questions to those that emerge	more or less original status (i.e., the	Argumentation starting from
changes to life	from students' own questions.	ecosystem is resilient), as opposed to	students' own explanations of cause
on Earth.	(Reconnect to 6-8 Practices)	becoming a very different ecosystem.	and effect can help them appreciate
	Analyzing and Interpreting Data	Extreme fluctuations in conditions or the size	standard scientific theories that
		of any population, however, can challenge	explain the causal mechanisms in
	Recognize patterns in data that	the functioning of ecosystems in terms of	the systems under study.
	suggest relationships worth investigating further. Distinguish	resources and habitat availability.	
	between causal and correlational	LS4.C: Adaptation	
	relationships.	Natural selection is the result of four factors:	
	•	(1) the potential for a species to increase in	
		number, (2) the genetic variation of	
		individuals in a species due to mutation and	
		sexual reproduction, (3) competition for an	
		environment's limited supply of the resources	
		that individuals need in order to survive and	
		reproduce, and (4) the ensuing proliferation	
		of those organisms that are better able to	
		survive and reproduce in that environment.	
		Natural selection leads to adaptation—that	
		· · ·	
		is, to a population dominated by organisms	
		that are anatomically, behaviorally, and	
		physiologically well suited to survive and	
		reproduce in a specific environment. That is,	
		the differential survival and reproduction of	
		organisms in a population that have an	
		advantageous heritable trait leads to an	
		increase in the proportion of individuals in	
		future generations that have the trait and to a	
		decrease in the proportion of individuals that	
		do not. Adaptation also means that the	
		distribution of traits in a population can	
		change when conditions change.	
		Changes in the physical environment,	





DINO DOOM



Teacher Guide

(M) Teacher Resource. Dino Doom NRC Individual Activity Alignment (3 of 3)

NRC Framework Activity Alignments				
Activity	Phases of 5E Instructional Model	Science and Engineering Practices Benchmark by Grade 12	Disciplinary Core Idea Grade Band Endpoints	Crosscutting Concepts
Dino Doom Virtual Field Trip Video Intro	Engage			
Dino Doom Virtual Field Trip	Explore	Planning and Carrying Out Investigations Engage in investigations that range from those structured by the teacher—in order to expose an issue or question that they would be unlikely to explore on their own to those that emerge from students' own questions to those that emerge from students' own questions. (Reconnect to 6-8 Practices) Using Mathematics and Computational Thinking Express relationships and quantities in appropriate mathematical or algorithmic forms for scientific modeling and investigations.	LS2.C: Ecosystem Dynamics, Functioning, and Resilience A complex set of interactions within an ecosystem can keep its numbers and types of organisms relatively constant over long periods of time under stable conditions. If a modest biological or physical disturbance to an ecosystem occurs, it may return to its more or less original status (i.e., the ecosystem is resilient), as opposed to becoming a very different ecosystem. Extreme fluctuations in conditions or the size of any population, however, can challenge the functioning of ecosystems in terms of resources and habitat availability. LS4.C: Adaptation Natural selection is the result of four factors: (1) the potential for a species to increase in number, (2) the genetic variation of individuals in a species due to mutation and sexual reproduction, (3) competition for an	Patterns Recognize, classify, and record patterns in the phenomena they observe. (Reconnect to K-5 Crosscutting Concepts) Cause and Effect: Mechanism and Prediction: Argumentation starting from students' own explanations of cause and effect can help them appreciate standard scientific theories that explain the causal mechanisms in the systems under study.

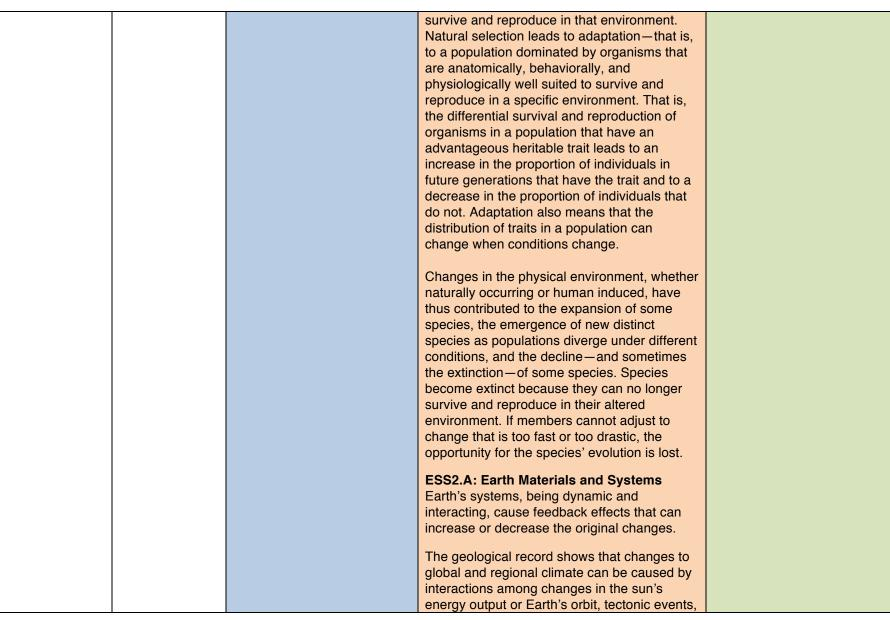


Use grade-level-appropriate understanding of mathematics and statistics in analyzing data. Analyzing and Interpreting Data Recognize patterns in data that suggest relationships worth investigating further. Distinguish between causal and correlational relationships.	environment's limited supply of the resources that individuals need in order to survive and reproduce, and (4) the ensuing proliferation of those organisms that are better able to survive and reproduce in that environment. Natural selection leads to adaptation—that is, to a population dominated by organisms that are anatomically, behaviorally, and physiologically well suited to survive and reproduce in a specific environment. That is, the differential survival and reproduction of organisms in a population that have an advantageous heritable trait leads to an increase in the proportion of individuals in future generations that have the trait and to a decrease in the proportion of individuals that do not. Adaptation also means that the distribution of traits in a population can change when conditions change. Changes in the physical environment, whether naturally occurring or human induced, have thus contributed to the expansion of some species, the emergence of new distinct species as populations diverge under different conditions, and the decline—and sometimes the extinction—of some species. Species become extinct because they can no longer survive and reproduce in their altered environment. If members cannot adjust to change that is too fast or too drastic, the opportunity for the species' evolution is lost. ESS2.A: Earth Materials and Systems	
	opportunity for the species' evolution is lost.	



			The geological record shows that changes to global and regional climate can be caused by interactions among changes in the sun's energy output or Earth's orbit, tectonic events, ocean circulation, volcanic activity, glaciers, vegetation, and human activities. These changes can occur on a variety of time scales from sudden (e.g., volcanic ash clouds) to intermediate (ice ages) to very long-term tectonic cycles.	
(A) Story of Fossils (Section 1) Recording Sheet	Explore Explain	Planning and Carrying Out Investigations Engage in investigations that range from those structured by the teacher—in order to expose an issue or question that they would be unlikely to explore on their own to those that emerge from students' own questions to those that emerge from students' own questions. (Reconnect to 6-8 Practices) Analyzing and Interpreting Data Recognize patterns in data that suggest relationships worth investigating further. Distinguish between causal and correlational relationships.	 LS2.C: Ecosystem Dynamics, Functioning, and Resilience A complex set of interactions within an ecosystem can keep its numbers and types of organisms relatively constant over long periods of time under stable conditions. If a modest biological or physical disturbance to an ecosystem occurs, it may return to its more or less original status (i.e., the ecosystem is resilient), as opposed to becoming a very different ecosystem. Extreme fluctuations in conditions or the size of any population, however, can challenge the functioning of ecosystems in terms of resources and habitat availability. LS4.C: Adaptation Natural selection is the result of four factors: the potential for a species to increase in number, (2) the genetic variation of individuals in a species due to mutation and sexual reproduction, (3) competition for an environment's limited supply of the resources that individuals need in order to survive and reproduce, and (4) the ensuing proliferation of those organisms that are better able to 	Patterns Recognize, classify, and record patterns in the phenomena they observe. (Reconnect to K-5 Crosscutting Concepts) Cause and Effect: Mechanism and Prediction: Argumentation starting from students' own explanations of cause and effect can help them appreciate standard scientific theories that explain the causal mechanisms in the systems under study.







			ocean circulation, volcanic activity, glaciers, vegetation, and human activities. These changes can occur on a variety of time scales from sudden (e.g., volcanic ash clouds) to intermediate (ice ages) to very long-term tectonic cycles.	
(B) Origin of Iridium (Section 2) Recording Sheet	Explore Explain	Planning and Carrying Out Investigations Engage in investigations that range from those structured by the teacher—in order to expose an issue or question that they would be unlikely to explore on their own to those that emerge from students' own questions to those that emerge from students' own questions. (Reconnect to 6-8 Practices) Analyzing and Interpreting Data Recognize patterns in data that suggest relationships worth investigating further. Distinguish between causal and correlational relationships.	LS2.C: Ecosystem Dynamics, Functioning, and Resilience A complex set of interactions within an ecosystem can keep its numbers and types of organisms relatively constant over long periods of time under stable conditions. If a modest biological or physical disturbance to an ecosystem occurs, it may return to its more or less original status (i.e., the ecosystem is resilient), as opposed to becoming a very different ecosystem. Extreme fluctuations in conditions or the size of any population, however, can challenge the functioning of ecosystems in terms of resources and habitat availability. LS4.C: Adaptation Changes in the physical environment, whether naturally occurring or human induced, have thus contributed to the expansion of some species, the emergence of new distinct species as populations diverge under different conditions, and the decline—and sometimes the extinction—of some species. Species become extinct because they can no longer survive and reproduce in their altered environment. If members cannot adjust to change that is too fast or too drastic, the opportunity for the species' evolution is lost.	Patterns Recognize, classify, and record patterns in the phenomena they observe. (Reconnect to K-5 Crosscutting Concepts) Cause and Effect: Mechanism and Prediction: Argumentation starting from students' own explanations of cause and effect can help them appreciate standard scientific theories that explain the causal mechanisms in the systems under study.



(E) Mass Extinction	Explore Explain	Planning and Carrying Out Investigations	LS2.C: Ecosystem Dynamics, Functioning, and Resilience	Patterns Recognize, classify, and
 (C) Determine the Diameter of the Asteroid (Section 3) Recording Sheet (D) Locating the Crater (Section 4) Recording Sheet 	Explore Explain	Using Mathematics and Computational Thinking Express relationships and quantities in appropriate mathematical or algorithmic forms for scientific modeling and investigations. Use grade-level-appropriate understanding of mathematics and statistics in analyzing data. Analyzing and Interpreting Data Recognize patterns in data that suggest relationships worth investigating further. Distinguish between causal and correlational relationships.	ESS2.A: Earth Materials and Systems The geological record shows that changes to global and regional climate can be caused by interactions among changes in the sun's energy output or Earth's orbit, tectonic events, ocean circulation, volcanic activity, glaciers, vegetation, and human activities. These changes can occur on a variety of time scales from sudden (e.g., volcanic ash clouds) to intermediate (ice ages) to very long-term tectonic cycles.	PatternsRecognize, classify, and record patterns in the phenomena they observe. (Reconnect to K-5 Crosscutting Concepts)Cause and Effect: Mechanism and Prediction: Argumentation starting from students' own explanations of cause and effect can help them appreciate standard scientific theories that explain the causal mechanisms in the systems under study.
			ESS2.A: Earth Materials and Systems The geological record shows that changes to global and regional climate can be caused by interactions among changes in the sun's energy output or Earth's orbit, tectonic events, ocean circulation, volcanic activity, glaciers, vegetation, and human activities. These changes can occur on a variety of time scales from sudden (e.g., volcanic ash clouds) to intermediate (ice ages) to very long-term tectonic cycles.	



(Section 5) Recording SheetEngage in investigations that range from those structured by the teacher—in order to organisms relatively constant over long periode of time under stable conditions. If aA complex set of interactions within an ecosystem can keep its numbers and types of organisms relatively constant over long periode of time under stable conditions. If arecord patterns phenomena th (Reconnect to K-5)	
Sheet by the teacher—in order to organisms relatively constant over long (Reconnect to K-5	
	Crosscutting
expose an issue of question periods of time under stable conditions. If a	
(F) Adaptation that they would be unlikely to modest biological or physical disturbance to Cause and Ef	fect
and Recovery explore on their own to those an ecosystem occurs, it may return to its more Machanism a	nd Prediction:
(Section 6) In at emerge nom students of less original status (i.e., the ecosystem is	
desirently, as opposed to be confining a very students' own	explanations of
Sheet difference cosystem. Extreme includations in a pause and affer	
questions. Conditions of the size of any population,	
Towever, can challenge the functioning of	ies that explain
Apply sing and interpreting	chanisms in the
Data availability.	
Recognize patterns in data LS4.C: Adaptation	ciady.
that suggest relationships Natural selection is the result of four factors:	
worth investigating further. (1) the potential for a species to increase in	
Distinguish between causal number, (2) the genetic variation of individuals	
and correlational in a species due to mutation and sexual	
relationships. reproduction, (3) competition for an	
environment's limited supply of the resources	
that individuals need in order to survive and	
reproduce, and (4) the ensuing proliferation of	
those organisms that are better able to	
survive and reproduce in that environment.	
Natural selection leads to adaptation—that is,	
to a population dominated by organisms that	
are anatomically, behaviorally, and	
physiologically well suited to survive and	
reproduce in a specific environment. That is,	
the differential survival and reproduction of	
organisms in a population that have an	
advantageous heritable trait leads to an	
increase in the proportion of individuals in	
future generations that have the trait and to a	
decrease in the proportion of individuals that	
do not. Adaptation also means that the	
distribution of traits in a population can	





KPg Food Web	Elaborate	Analyzing and Interpreting Data Recognize patterns in data that suggest relationships worth investigating further. Distinguish between causal and correlational relationships. Obtaining, Evaluating, and Communicating information Use words, tables, diagrams, and graphs (whether in hard copy or electronically), as well as mathematical expressions, to communicate their understanding or to ask questions about a system under study. Read scientific and engineering text, including tables, diagrams, and graphs, commensurate with their scientific knowledge and explain the key ideas being communicated.	LS2.C: Ecosystem Dynamics, Functioning, and Resilience A complex set of interactions within an ecosystem can keep its numbers and types of organisms relatively constant over long periods of time under stable conditions. If a modest biological or physical disturbance to an ecosystem occurs, it may return to its more or less original status (i.e., the ecosystem is resilient), as opposed to becoming a very different ecosystem. Extreme fluctuations in conditions or the size of any population, however, can challenge the functioning of ecosystems in terms of resources and habitat availability.	Cause and Effect: Mechanism and Prediction: Argumentation starting from students' own explanations of cause and effect can help them appreciate standard scientific theories that explain the causal mechanisms in the systems under study.
		Constructing Explanation and Designing Solutions Construct their own explanations of phenomena using their knowledge of accepted scientific theory and	LS2.A: Interdependent Relationships in Ecosystems Ecosystems have carrying capacities, which are limits to the numbers of organisms and populations they can support. These limits result from such factors as the availability of	Patterns Recognize, classify, and record patterns in the phenomena they observe. (Reconnect to K-5 Crosscutting Concepts)



[Pathers 2016 and date and	P. S. S. S. M. S. P. S. S. S. S. S. S. S. S. M. K. S. S. M.	
		linking it to models and	living and nonliving resources and from such	Cause and Effect:
		evidence.	challenges such as predation, competition,	Mechanism and Prediction:
			and disease. Organisms would have the	Argumentation starting from
		Offer causal explanations	capacity to produce populations of great size	students' own explanations of
(G) Dino Doom		appropriate to their level of	were it not for the fact that environments and	cause and effect can help
Evaluation	Evaluate	scientific knowledge.	resources are finite. This fundamental tension	them appreciate standard
			affects the abundance (number of individuals)	scientific theories that explain
			of species in any given ecosystem.	the causal mechanisms in the
				systems under study.
			LS2.C: Ecosystem Dynamics, Functioning,	
			and Resilience	
			A complex set of interactions within an	
			ecosystem can keep its numbers and types of	
			organisms relatively constant over long	
			periods of time under stable conditions. If a	
			modest biological or physical disturbance to	
			an ecosystem occurs, it may return to its more	
			or less original status (i.e., the ecosystem is	
			resilient), as opposed to becoming a very	
			different ecosystem. Extreme fluctuations in	
			conditions or the size of any population,	
			however, can challenge the functioning of	
			ecosystems in terms of resources and habitat	
			availability.	
			LS4.C: Adaptation	
			Natural selection is the result of four factors:	
			(1) the potential for a species to increase in	
			number, (2) the genetic variation of individuals	
			in a species due to mutation and sexual	
			reproduction, (3) competition for an	
			environment's limited supply of the resources	
			that individuals need in order to survive and	
			reproduce, and (4) the ensuing proliferation of	
			those organisms that are better able to	
			survive and reproduce in that environment.	
			Natural selection leads to adaptation-that is,	
			to a population dominated by organisms that	



are anatomically, behaviorally, and	
physiologically well suited to survive and	
reproduce in a specific environment. That is,	
the differential survival and reproduction of	
organisms in a population that have an	
advantageous heritable trait leads to an	
increase in the proportion of individuals in	
future generations that have the trait and to a	
decrease in the proportion of individuals that	
do not. Adaptation also means that the	
distribution of traits in a population can	
change when conditions change.	
Changes in the physical environment, whether	
naturally occurring or human induced, have	
thus contributed to the expansion of some	
species, the emergence of new distinct	
species as populations diverge under different	
conditions, and the decline – and sometimes	
the extinction—of some species. Species	
become extinct because they can no longer	
survive and reproduce in their altered	
environment. If members cannot adjust to	
change that is too fast or too drastic, the	
opportunity for the species' evolution is lost.	
ESS2.A: Earth Materials and Systems	
The geological record shows that changes to	
global and regional climate can be caused by	
interactions among changes in the sun's	
energy output or Earth's orbit, tectonic events,	
ocean circulation, volcanic activity, glaciers,	
vegetation, and human activities. These	
changes can occur on a variety of time scales	
from sudden (e.g., volcanic ash clouds) to	
intermediate (ice ages) to very long-term	
tectonic cycles.	

DINO DOOM

NASA

Teacher Guide

(N) Teacher Resource. Dino Doom NRC Alignment Rubric

Related Rubrics for the Assessment of Learning Outcomes Associated with the Above Standard(s):

NRC Framework for Science Education Alignment

Learning Outcome	Expert	Proficient	Intermediate	Beginner
LO1a: Investigate the patterns in fossil data over time that aid in the discovery of significant events in Earth's history	Accurately describes the diversity and size of forams, including adaptations of some and the extinction of others at the 66 mya mark.	Describes the diversity <u>or</u> size of forams, including adaptations of some and the extinction of others at the 66 mya mark.	Describes the diversity <u>or</u> size of forams, including the adaptations of some <u>or</u> the extinction of others at the 66 mya mark.	Discusses adaptation and/or extinction.
LO1b: Investigate the global patterns in chemical composition data over time that aid in the discovery of significant events in Earth's history.	Accurately describes the iridium ratio found at and around the 66 mya mark, including the type of rock, at a variety of global locations.	Describes the iridium spike found at and around the 66 mya mark, including the type of rock, at a variety of global locations.	Describes the iridium ratio <u>or</u> spike found at and around the 66 mya mark, including the type of rock.	Claims there is an iridium spike at 66 mya.
LO1c: Determine the size of the impact crater, using the global patterns of iridium in the rock record, to search for the location of the impact potentially responsible for changes to the environment.	Identifies the process used to find the diameter of the asteroid and crater, then correctly narrows the possible locations to three based on diameter, and to the most probable site of impact based on age.	Identifies the process used to find the diameter of the asteroid and crater, then narrows to the possible locations, and to the most probable site of impact based on age.	Identifies the process used to find the diameter of the asteroid and crater, then narrows to the possible locations based on diameter.	Identifies the process used to find the diameter of the asteroid and crater.
LO1d: Investigate the global patterns of living organisms, before and after the KPg boundary, to identify the significant changes to life on Earth.	Accurately describes the difference between the characteristics of organisms that survived the extinction and those that did not, and explains the significance of this extinction event.	Describes the characteristics of organisms that survived the extinction and includes a description of the significance of this extinction event.	Describes the characteristics of organisms that survived the extinction and those that did not.	Describes the characteristics of organisms that survived the extinction.