

4810-93 Street, Edmonton, Alberta T6E 5M4 Phone: (780) 469-2401 Fax: (780) 468-2422

Client	Tervita Corporation						CI	Client Tank No.		GF-700 Prod. Tank #920		
Province/LSD	AB 02-	In	Inspection Date			4, 2012						
Location	Granada			In	Inspection Type		VI/VE/UT/ MFL					
Service	Frac Oil			In	Interim Insp'n							
Manufacturer	GLM	In	Interim Type									
Serial Number	J-04-087-4	Ne	Next Inspection			2017						
Туре	API 650 Modified							Next Type			VI/VE/UT/ MFL	
Foundation	Raised gravel pad							Ext.Cathodic			No	
Ext. Coating	White coating							Anodes			No	
Int. Lining	Light blue epoxy							Status				
Insulation	None							Volume		3000 bbl		
Manway	30" Circular manway							Diameter		23.5 ft		
Vapour Rec.	None							Height		39 ft		
MAWP	ATM							Year Built		2004		
MAWV								RAE Job #		2878		
Max. Temp								D55		No		
Min. Temp												
Fill Height												
Secondary Cor	ntainment	Recta	ngular - Co	ncrete	Height	1.5 ft V	Vidth	55 ft	Ler	ngth	250 ft	
History Log					<u>'</u>				<u> </u>			
Component Shell course 1		Material A36 or Eq.		Mat. Thick.	0.25	in	Corr. Allow.					
Component Shell course 2		2	Material A36 or Eq.		Mat. Thick.	0.18	8 in	Corr. Allow.				
Component S	Component Shell course 3		Material	al A36 or Eq.		Mat. Thick.	0.188 in		Corr. Allow.			

Date Printed: Jul 31, 2012



4810-93 Street, Edmonton, Alberta T6E 5M4 Phone: (780) 469-2401 Fax: (780) 468-2422

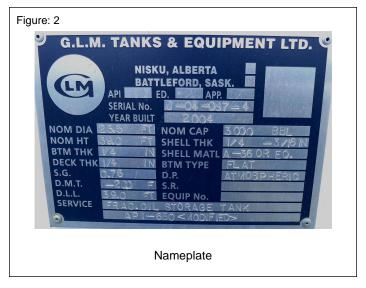
Component	Shell course 4	Material	A36 or Eq.	Mat. Thick.	0.188 in	Corr. Allow.
Component	Shell course 5	Material	A36 or Eq.	Mat. Thick.	0.188 in	Corr. Allow.
Component	Shell course 6	Material	A36 or Eq.	Mat. Thick.	0.188 in	Corr. Allow.
Component	Shell course 7	Material	A36 or Eq.	Mat. Thick.	0.188 in	Corr. Allow.
Component	Floor	Material		Mat. Thick.	0.25 in	Corr. Allow.
Component	Deck	Material		Mat. Thick.	0.25 in	Corr. Allow.

#### Comments

The inspection was performed using the RAE Tank Inspection procedure 604B rev. 8

This was one of nine tanks on the Granada site. All tanks were sharing the same secondary containment. This tank was labeled as "GF-700 Prod. Tank #920".





## **Containment**

The secondary containment was composed of concrete walls. The containment was shared between nine tanks of various sizes.

Date Printed: Jul 31, 2012 Report No: SO000257 Page 2

4810-93 Street, Edmonton, Alberta T6E 5M4 Phone: (780) 469-2401 Fax: (780) 468-2422

# **Piping Observations**

The piping appeared to be in good condition.

The nozzles in this tank were not reinforced. According to API 650/653, all nozzles greater than NPS 2 in size must be equipped with repads.

Some of the piping connections to the tank were equipped with bellows. A couple of the bellows were removed at the time of inspection, possibly for isolation purposes.



Piping - note removed bellows



Nozzles and tank labeling - note lack of repads

## Pressure Protection Observations

The thief hatch was in good condition and was designed to provide pressure and vacuum relief.

A separate pressure and vacuum relief valve was installed on the roof beside the thief hatch.

There was a gooseneck nozzle in the centre of the roof, making the tank open to atmospheric pressure.

#### **External Observations**

The tank was un-insulated and was coated white. The external coating had a few small failures but was mostly in good condition.


The tank was sitting on a raised gravel pad. The gravel pad was contained by a metal ring. Most of the outer lip of the tank floor was covered by gravel. Remnants of a tar coating were visible on top of the gravel pad. Leak detection tubes were in place beneath the tank floor.

The level gauge was in good condition.

The ladder was in good condition.

Date Printed: Jul 31, 2012 Report No: SO000257 Page 3

4810-93 Street, Edmonton, Alberta T6E 5M4 Phone: (780) 469-2401 Fax: (780) 468-2422






Lower tank - note foundation, leak detection, and layer of tar


## **Internal Observations**

The floor and the bottom ~5' of the shell was coated with light blue epoxy. The coating was mostly in good condition. The coating had been patched with black coating in a few places. The coating patches were in good condition.

The uncoated surfaces of the tank were in good condition.


There were two level floats installed in the tank. On float was black and the other was bare metal. The black float appeared to be the active level float as it was the only one attached to a level gauge board on the outside of the tank. The metal level float was installed in a location where it partially blocked the manway.






Date Printed: Jul 31, 2012 Report No: SO000257 Page 4

4810-93 Street, Edmonton, Alberta T6E 5M4 Phone: (780) 469-2401 Fax: (780) 468-2422





# **NDE**

Ultrasonic Testing: (all measurements in inches)

#### Floor

Plate A: 0.250, 0.249, 0.251, 0.250, 0.252 Plate B: 0.250, 0.248, 0.250, 0.250, 0.248 Plate C: 0.251, 0.250, 0.252, 0.253, 0.252 Plate D: 0.253, 0.251, 0.250, 0.252, 0.253 Plate E: 0.251, 0.251, 0.249, 0.251, 0.251

(the plates were named starting with A in the back right corner and going to the left, relative to the manway)

# Shell

First course: 0.249, 0.249, 0.249, 0.248, 0.249 Second course: 0.188, 0.188, 0.186, 0.186

# Floor Scan

As the tank was sitting directly on gravel, a magnetic flux leakage (MFL) floor scan was performed to check for bottom-side corrosion. No indications were found.

#### Recommendations

1. Clear gravel off of the outer floor lip (chime area)

2. Remove inactive level float

Date Printed: Jul 31, 2012 Report No: SO000257 Page 5



4810-93 Street, Edmonton, Alberta T6E 5M4 Phone: (780) 469-2401 Fax: (780) 468-2422

Tank: RAET28492

Inspector: Brent Drader

Reviewed By: Brent Drader

Date Printed: Jul 31, 2012 Source: Field Reporting